August 2022

# Fort Lee Market Insights

# Fort Lee

AUGUST 2022

UNDER CONTRACT

UNITS SOLD

Aug 2022 Aug 2021 % Change

57	\$504K	\$300K	69	\$542K	\$292K
Total	Average	Median	Total	Average	Median
Properties	Price	Price	Properties	Price	Price
-27%	11%	1%	3%	26%	-18%
Decrease From Aug 2021	Increase From Aug 2021	Increase From Aug 2021	Increase From Aug 2021	Increase From Aug 2021	Decrease From Aug 2021

## **Property Statistics**

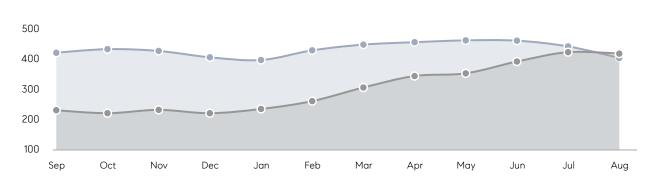
	, 13g 2022	, lag 202.	5 3g.
AVERAGE DOM	74	82	-10%
% OF ASKING PRICE	95%	95%	
AVERAGE SOLD PRICE	\$542,198	\$431,614	25.6%
# OF CONTRACTS	57	78	-26.9%
NEW LISTINGS	11	78	-86%
AVERAGE DOM	83	74	12%
% OF ASKING PRICE	92%	98%	
AVERAGE SOLD PRICE	\$1,251,111	\$1,073,571	17%
# OF CONTRACTS	4	5	-20%
NEW LISTINGS	0	16	0%
AVERAGE DOM	73	83	-12%
% OF ASKING PRICE	95%	94%	
AVERAGE SOLD PRICE	\$434,059	\$355,449	22%
# OF CONTRACTS	53	73	-27%
NEW LISTINGS	11	62	-82%
	% OF ASKING PRICE  AVERAGE SOLD PRICE  # OF CONTRACTS  NEW LISTINGS  AVERAGE DOM  % OF ASKING PRICE  AVERAGE SOLD PRICE  # OF CONTRACTS  NEW LISTINGS  AVERAGE DOM  % OF ASKING PRICE  AVERAGE DOM  % OF ASKING PRICE  AVERAGE SOLD PRICE	AVERAGE DOM 74 % OF ASKING PRICE 95% AVERAGE SOLD PRICE \$542,198 # OF CONTRACTS 57 NEW LISTINGS 11 AVERAGE DOM 83 % OF ASKING PRICE 92% AVERAGE SOLD PRICE \$1,251,111 # OF CONTRACTS 4 NEW LISTINGS 0 AVERAGE DOM 73 % OF ASKING PRICE 95% AVERAGE SOLD PRICE \$434,059 # OF CONTRACTS 53	AVERAGE DOM 74 82 % OF ASKING PRICE 95% 95%  AVERAGE SOLD PRICE \$542,198 \$431,614 # OF CONTRACTS 57 78  NEW LISTINGS 11 78  AVERAGE DOM 83 74 % OF ASKING PRICE 92% 98%  AVERAGE SOLD PRICE \$1,251,111 \$1,073,571  # OF CONTRACTS 4 5  NEW LISTINGS 0 16  AVERAGE DOM 73 83 % OF ASKING PRICE 95% 94%  AVERAGE SOLD PRICE \$434,059 \$355,449  # OF CONTRACTS 53 73

# Fort Lee

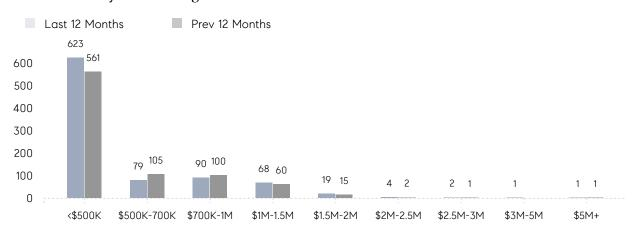
### AUGUST 2022

### Monthly Inventory

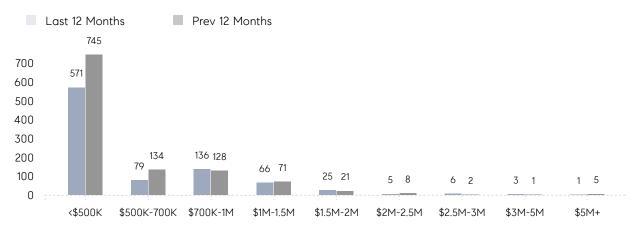




### Contracts By Price Range



### Listings By Price Range



# COMPASS



Compass makes no representations or warranties, express or implied, with respect to future market conditions or prices of residential product at the time the subject property or any competitive property is complete and ready for occupancy or with respect to any report, study, finding, recommendation or other information provided by Compass herein. Moreover, no warranty, express or implied, is made or should be assumed regarding the accuracy, adequacy, completeness, legality, reliability, merchantability or fitness for a particular purpose of any information, in part or whole, contained herein. All material is presented with the understanding that Compass shall not be deemed to provide legal, accounting or other professional services. This is not intended to solicit the purchase or sale of any property. Any and all such warranties are hereby expressly disclaimed. Equal Housing Opportunity.

© Compass. All Rights Reserved. This information may not be copied, used or distributed without Compass' consent.